

Growth expectations drive the real estate sector

The first quarter of the year was an eventful one. The US Senate passed an enormous relief bill and Biden announced plans for a vast infrastructure package and hiked taxes to finance it. Vaccination picked up pace, fuelling the recovery race, particularly in subsegments that have lagged during the pandemic. In certain markets, hotel and some retail names are trading at pre-pandemic levels. The US real estate market soared on the tailwinds of a stronger than expected economy and a faster than expected return to normal sentiment. Asia followed with strong performance in the sector. Inflation expectations have been elevated, leading to rising bond yields as a result. Again, a strong economic outlook is more important for the real estate market than inflation fears and the anticipation of higher interest rates. European real estate markets lagged in Q1 due to continued lockdowns and vaccine delays, leading to a postponed recovery for the stock market.

Portfolio activity

The first quarter was a rather active period for the fund with four new positions initiated and four exited. The fund participated in the IPO of the logistics company CTP. This is one of the largest owners and developers of logistics assets in the CEE area, mainly in the Czech Republic, Romania and Slovakia. The company has a clear growth path ahead offering exposure to the growing industrial and logistics sectors in the region, benefitting from growing local consumer markets and strong e-commerce growth. CTP's markets appear set to catch up with the more advanced economies. We also bought into the Brazilian mall operator Iguatemi at a huge discount. The company has the best quality assets in the country, concentrated around the San Paulo area.

The fund also invested in a new segment, namely towers. After mediocre performance in the quarter for some of the winning segments during the pandemic, price tags have come down to more reasonable levels and we took the opportunity to invest in two tower companies. The first is the Spanish operator Cellnex which has operations in several European



Photo: Unsplash

A barbell approach

SKAGEN m2 continues to follow its barbell approach, either investing in resilient companies in trend-driven subsegments, or companies that we consider mispriced and which will benefit from a recovery in the economy. Valuation multiples continue to appear relatively attractive after the decline in 2020, as most multiples have not increased along with broader equity markets. We continue to monitor and differentiate between temporary versus structural changes – i.e. the impact of Covid-19 versus more secular trends in the real estate landscape.

countries. Cellnex has a clear growth profile and has already been very active in acquisitions over the last few months. We also bought into the tower giant American Towers, a global leader within the segment.

We sold out of the US holding Equity Commonwealth as our thesis of this cash rich company buying distressed assets did not materialise. We also exited 21 Vianet Group at a profit after very strong performance. We sold out of the Swedish residential company John Mattson to take profit and source the money into new ideas.

In March, a consortium of investors announced an unsolicited bid for the US office operator Columbia Property Trust. The bid is currently pending and the outcome is still unclear. The Singapore-based company CapitaLand also announced a corporate restructuring at a premium well above the stock price. So far this year, four bids have been made for companies in the portfolio.

Contributors

The fund's best contributor was the US manufactured homes operator UMH Properties, lifted by a strong US real estate market driven by strong economic recovery. CA Immo was the second best contributor after the company received a bid from Starwood. We sold out of the position and switched into CTP. Both companies have assets in the CEE but in different segments. The Swedish listed social infrastructure operator Adapteo, the comeback kid so far this year, has performed strongly on the back of a brighter outlook for new public procurements.

The fund's largest detractor was Japanese Keihanshin Building after a failed bid and subsequent sell-out by activist Strategic Capital. On a positive note, at the end of February, the board announced several shareholder-friendly measures including share buybacks. The German residential rental operator LEG Immobilien also performed poorly as Covid winners went out of fashion.



Photo: Unsplash

Outlook

We continue to focus on sustainability issues since these considerations are gaining in importance both in terms of income but also overall as a risk factor. As we have seen in the portfolio, M&A activity is continuing to pick up as a result of discounted levels. As listed space valuations have widened away from the private market space, this will push valuations in a positive direction. The long-term prospects are positive given all the economic stimulus and the fact that a continued low interest rate environment is beneficial for real assets.



The fund gives access to a normally inaccessible global real estate market. The fund selects low-priced, high-quality real estate companies from around the world. The objective is to provide the best possible risk adjusted return. The fund is suitable for those with at least a five year investment horizon.

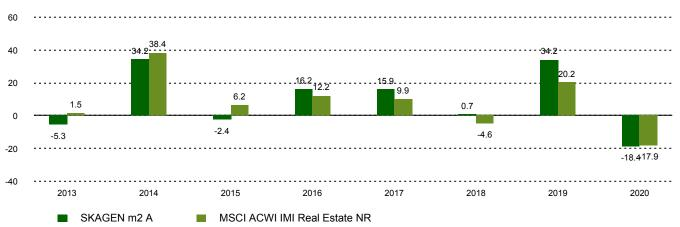
Fund Facts

Туре	Equity
Domicile	Norway
Launch date	31.10.2012
Morningstar category	Property - Indirect Global
ISIN	NO0010657356
NAV	233.55 SEK
Fixed management fee	1.50%
Total expense ratio (2020)	1.38%
Benchmark index	MSCI ACWI IMI Real Estate NR
AUM (mill.)	1544.61 SEK
Number of holdings	35
Portfolio manager	Michael Gobitschek

Historical performance (net of fees)

Period	SKAGEN m2 A	Benchmark index
Last month	6.2%	6.8%
Quarter to date	7.0%	12.1%
Year to date	7.0%	12.1%
Last year	11.6%	16.7%
Last 3 years	5.5%	1.3%
Last 5 years	9.9%	5.3%
Last 10 years	n/a	n/a
Since start	8.6%	8.6%

Performance last ten years



In the period from 11 July 2017 to 30 September 2019, the benchmark was the MSCI ACWI Real Estate IMI ex REITS

٥Ç

Contributors in the quarter

በላ

Largest contributors

Largest detractors

Holding	Weight (%)	Contribution (%)
UMH Properties Inc	2.43	0.67
CA Immobilien Anlagen	4.59	0.54
CK Asset Holdings Ltd	3.02	0.50
Adapteo Oyj	4.61	0.49
CapitaLand Ltd	2.72	0.34

Holding	Weight (%)	Contribution (%)
Keihanshin Building Co	3.85	-1.12
LEG Immobilien SE	4.01	-0.69
Self Storage Group ASA	5.71	-0.46
Kojamo Oyj	3.85	-0.43
LOG Commercial Properties	1.60	-0.41

Absolute contribution based on NOK returns at fund level

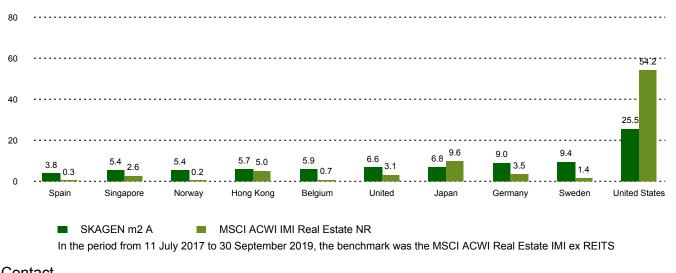
All data in SEK as of 31/03/2021 unless otherwise stated.



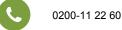
Top ten investments

Sector Industrials	Country Norway	%
Industrials	Nonway	
	Norway	5.4
Industrials	Sweden	5.4
Real Estate	United States	4.3
Real Estate	United States	4.3
Real Estate	Sweden	4.1
Real Estate	United Kingdom	3.9
Real Estate	Belgium	3.9
Real Estate	Germany	3.8
Real Estate	Finland	3.7
Information Technology	United States	3.6
		42.4
	Industrials Real Estate Real Estate	IndustrialsSwedenReal EstateUnited StatesReal EstateUnited StatesReal EstateSwedenReal EstateUnited KingdomReal EstateBelgiumReal EstateGermanyReal EstateFinland

Country Exposure (top ten)



Contact



kundservice@skagenfonder.se



SKAGEN AS, Box 11, 101 20 Stockholm

Important information

Unless otherwise stated, performance data relates to class A units and is net of fees. AUM data as of the end of the previous month. Except otherwise stated, the source of all information is SKAGEN AS. Historical returns are no guarantee for future returns. Future returns will depend, inter alia, on market developments, the fund manager's skills, the fund's risk profile and subscription and management fees. The return may become negative as a result of negative price developments. You can download more information including subscription/redemption forms, full prospectus, Key Investor Information Documents (KIID), General Commercial Terms, Annual Reports and Monthly Reports from our local websites or our local representatives. Statements reflect the portfolio managers' viewpoint at a given time, and this viewpoint may be changed without notice. This report should not be perceived as an offer or recommendation to buy or sell financial instruments. SKAGEN AS does not assume responsibility for direct or indirect loss or expenses incurred through use or understanding of this report. Employees of SKAGEN AS may be owners of securities issued by companies that are either referred to in this report or are part of a fund's portfolio.